ITW GSE

1400 28 VDC GPU



LOOKING FOR A SMALL POWERFUL UNIT?

Easy to manoeuver and not space demanding neither in its mobile nor fixed version. Then the ITW GSE 1400 solid-state GPU is the answer.

The solid-state technology means that wear and tear is limited to a minimum since there are no rotating parts. The result is a very reliable and dependable unit that is built to last for a long time. In case of service or repair, the canopy can be completely removed within minutes, thus leaving full access to all parts.

INTUITIVE AND EASY-TO-USE INTERFACE

The icon based operator interface is common for all ITW GSE products. It is easy and intuitive and guarantees you correct operation.

The daily operator only has to press the combined start/stop button - nothing more. But he can monitor various parameters such as voltage and current at the display screen. For set-up and maintenance purposes, there is a deeper level dedicated for the technician.

DOWNLOADS AND UPDATES

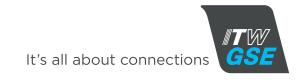
The software-based control system means that the ITW GSE 1400 GPU can easily be updated in the future simply by transferring new software from



a USB stick/flash drive. Power log and Black Box files for analysis can be downloaded the same way.



Email: sáles@aviationgroundequip.com



SPECIFICATIONS

ITW GSE 1400 28 VDC Ground Power Unit

Input

- Voltage range:
 3 x 400 V -10/+15%
 3 x 460 V -10/+20%
- Frequency: 50/60 Hz ± 5%
- Rectification: 6 pulse
- · Line current: 29 A
- Power factor: 0.91
- Inrush current: None, soft start

Output

- Current: 600 A continuously (can be limited to 400 A upon request)
- Engine Start Capability: 28 V @ 2000A
- Voltage: 28 VDC (or as adjusted)
- Ripple: less than 2% at full load
- Voltage regulation:
 <0.5% from no load to full load
- Voltage compensation: 3 V @ 600 A Manual or voltage feed-back via interlock

Weight

- Fixed unit approx.
 120 kg (264 lbs.)
- Mobile unit approx.
 240 kg (264 lbs.)

Efficiency

- Overall efficiency: 0.87Stand by losses: 130W
- No load losses: 330W

Environmental

- Operating temperature:
 -40°C to +56°C (-40°F to +135°F)
- Relative humidity 10-100% non condensing
- Noise level <65 dB(A)@1m

Overload ratings

600 A 400 A

- 1200 A 800 A for 30 seconds
- 1800 A 1200 A for 10 seconds
- 2100 A 1400 A for 5 seconds
- 2400 A 1600 A for 2 seconds

Miscellaneous

- MTBF (proven): 100,000 hours
- Ventilation system: min. 25,000 hours
- MTTR: max. 20 minutes
- · Communication: TCP/IP, USB

Protection

- Protection class: IP55 (electronic section)
- Over/under voltage at in/output
- Over temperature
- · Internal voltage error
- · Short circuit at output
- · Trip in case that:
- U<20 VDC for more than 4 seconds
- U>32 VDC for more than 4 seconds
- U>40 VDC for more than 150 ms

Options

· Cables upon request

Norms and Standards

ISO 6858 Aircraft ground support electrical supplies

- General requirements

BS 2G 219 General requirements for ground support equipment

MIL-704F Aircraft electric power characteristics
 EN 1915 - 1 & 2 (Machinery - General safety requirements)
 EN 12312-20 (Machinery - Specific safety requirements)

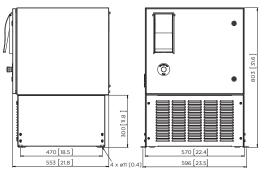
• EN 60204-1 (Machinery - Electrical safety)

EN 62040-1-1 LVD - Safety standards
EN 61558-2-6 LVD - Safety standards

• EN 61000-6-2 EMC - Immunity standard

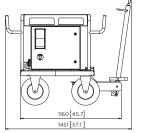
EN 61000-6-4 EMC - Emission standards

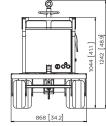
Fixed Version



Dimensions are shown in mm and [inches]

Mobile Version





Dimensions are shown in mm and [inches]

Specifications are subject to change without prior notice



The ITW GSE 1400 is light and small; the fixed version is only 80 cm high!

Should you want cables with your ITW GSE 1400 unit, we can of course supply those as well.



324 South Service Road, Unit 104 Melville, NY 11747 Tel (631)815-5520 | Toll-Free (800)758-0044 Email: sales@aviationgroundequip.com

